RIDE	oppo	e Florida Asse ortunity to "s	essment o how what	f Stude ; they k rd this	ent Thinking (F now!" Our Pea year. Pleases g dates.	FAST) ace Ri	is our Panth ver students	sand	PAN
ľ	Kinder	garten	1st Grade				2nd Grade		
,	April 25th	Early Lit.	Ma	y 17th	Reading		May 15th	Reading	
,	April 26th	Math	Ма	y 18th	Math		May 16th	Math	
	<b>3rd Grade</b> May 2nd Reading		<b>4th Grade</b> May 8th Reading				5th Grade		
	May 10th	Math	May	y 11th	Math		May 9th	Reading	
	May 4th May 5th	SAT10 *only				_	May 12th	Math	
NTHER RIDE		selected students	atter testing	ndance dates!	l's prompt is critical on Testing begir n daily.	าร	May 16th & 17th	Science	PANT <b>PRI</b>





- First be sure that you have studied properly and followed all your teacher's instructions on your test preparation. It sounds like a no-brainer, but if you are sure of the information, you'll have less reason to be worried.
- Get enough sleep the night before the test. Your memory recall will be much better if you've had enough rest. In a scientific study, it was found that people who get enough sleep before doing a math test did better than those who stayed up all night studying.
- Listen closely to any instructions. As the teacher hands out the test, be sure you know what's expected of you.
- Focus on addressing each question individually. As you take the test, if you don't know the answer, do the best that you can and make the best selection.
- **Relax.** If you are too nervous you will blank out. During a test, if you blank out on something and start to get tense, it suddenly becomes much more difficult to remember.
- Finished already? It is usually a good idea to spend any extra time checking over your work. You can also add details that you may have thought that you had no time for. On the other hand, if you have 5 to 10 minutes before the end of the test and you are still writing, quickly and calming finish whatever you are working on without panicking.

- **Talk about the test at home.** Encourage your child to do his or her best but not to stress about them.
- **Give words of encouragement**. Remind your child that he or she has been preparing for this all year. They are ready!
- Have your child get a good night's rest. Rest is important in having people feel their best.
- Eat a good breakfast. Students who are full can focus easier and longer than students who are hungry.
- Get your child to school on time. Students, who feel rushed to get to school, start their day with anxiety and anxiety leads to frustration and poorer test performance.
- Make sure that students have everything they need and please follow all instructions. Students should only be allowed to bring what they are asked to.

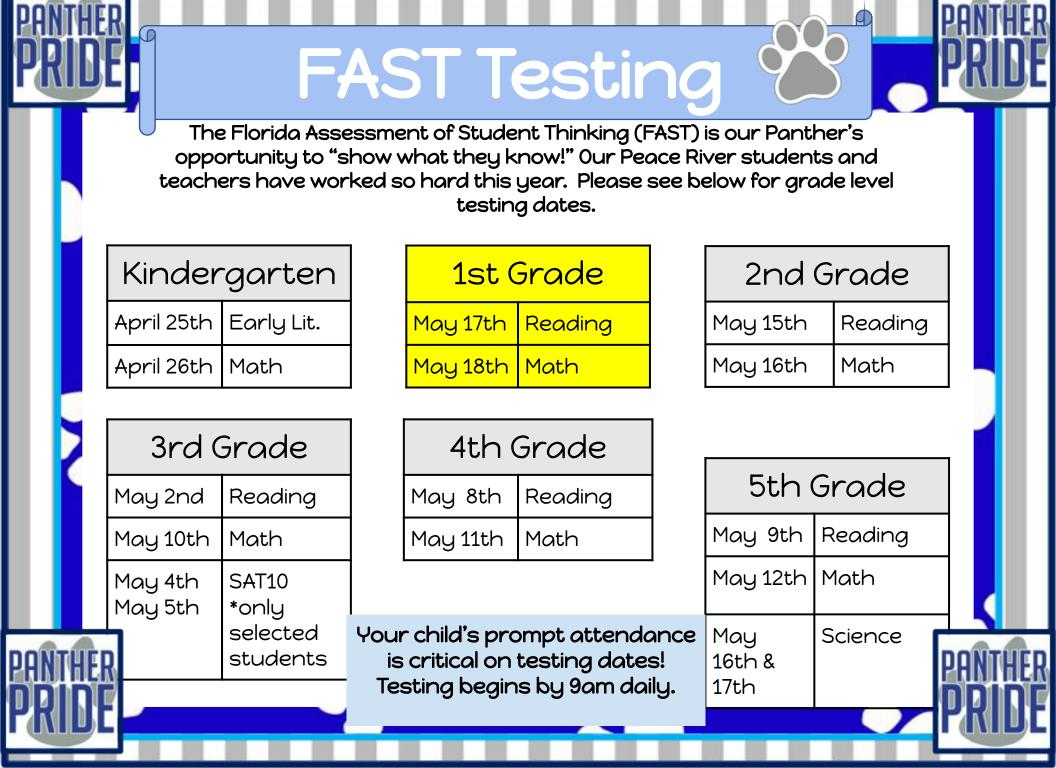
PANTHE	R	F,	45		estir	nç			PANTHER PRIDE	
	The Florida Assessment of Student Thinking (FAST) is our Panther's opportunity to "show what they know!" Our Peace River students and teachers have worked so hard this year. Please see below for grade level testing dates.									
	Kindergarten			1st Grade				2nd Grade		
	April 25th	Early Lit.		May 17th	Reading		May 15th	Reading	3	
	April 26th	Math		May 18th	Math		May 16th	Math		
	3rd (	Grade		4th (	4th Grade					
	May 2nd	Reading		May 8th	Reading		5th (	Grade		
	May 10th	Math		May 11th	Math		May 9th	Reading		
	May 4th May 5th	SAT10 *only					May 12th	Math		
PANTHEF	2	selected students	is	critical on	ompt attendo testing date	s!	May 16th &	Science	PANTHER	
PRIDE		Te	Testing begins by 9am daily.			17th	PRIDE			





- First be sure that you have studied properly and followed all your teacher's instructions on your test preparation. It sounds like a no-brainer, but if you are sure of the information, you'll have less reason to be worried.
- Get enough sleep the night before the test. Your memory recall will be much better if you've had enough rest. In a scientific study, it was found that people who get enough sleep before doing a math test did better than those who stayed up all night studying.
- Listen closely to any instructions. As the teacher hands out the test, be sure you know what's expected of you.
- Focus on addressing each question individually. As you take the test, if you don't know the answer, do the best that you can and make the best selection.
- **Relax.** If you are too nervous you will blank out. During a test, if you blank out on something and start to get tense, it suddenly becomes much more difficult to remember.
- Finished already? It is usually a good idea to spend any extra time checking over your work. You can also add details that you may have thought that you had no time for. On the other hand, if you have 5 to 10 minutes before the end of the test and you are still writing, quickly and calming finish whatever you are working on without panicking.

- **Talk about the test at home.** Encourage your child to do his or her best but not to stress about them.
- **Give words of encouragement**. Remind your child that he or she has been preparing for this all year. They are ready!
- Have your child get a good night's rest. Rest is important in having people feel their best.
- Eat a good breakfast. Students who are full can focus easier and longer than students who are hungry.
- Get your child to school on time. Students, who feel rushed to get to school, start their day with anxiety and anxiety leads to frustration and poorer test performance.
- Make sure that students have everything they need and please follow all instructions. Students should only be allowed to bring what they are asked to.







- First be sure that you have studied properly and followed all your teacher's instructions on your test preparation. It sounds like a no-brainer, but if you are sure of the information, you'll have less reason to be worried.
- Get enough sleep the night before the test. Your memory recall will be much better if you've had enough rest. In a scientific study, it was found that people who get enough sleep before doing a math test did better than those who stayed up all night studying.
- Listen closely to any instructions. As the teacher hands out the test, be sure you know what's expected of you.
- Focus on addressing each question individually. As you take the test, if you don't know the answer, do the best that you can and make the best selection.
- **Relax.** If you are too nervous you will blank out. During a test, if you blank out on something and start to get tense, it suddenly becomes much more difficult to remember.
- Finished already? It is usually a good idea to spend any extra time checking over your work. You can also add details that you may have thought that you had no time for. On the other hand, if you have 5 to 10 minutes before the end of the test and you are still writing, quickly and calming finish whatever you are working on without panicking.

- **Talk about the test at home.** Encourage your child to do his or her best but not to stress about them.
- **Give words of encouragement**. Remind your child that he or she has been preparing for this all year. They are ready!
- Have your child get a good night's rest. Rest is important in having people feel their best.
- Eat a good breakfast. Students who are full can focus easier and longer than students who are hungry.
- Get your child to school on time. Students, who feel rushed to get to school, start their day with anxiety and anxiety leads to frustration and poorer test performance.
- Make sure that students have everything they need and please follow all instructions. Students should only be allowed to bring what they are asked to.

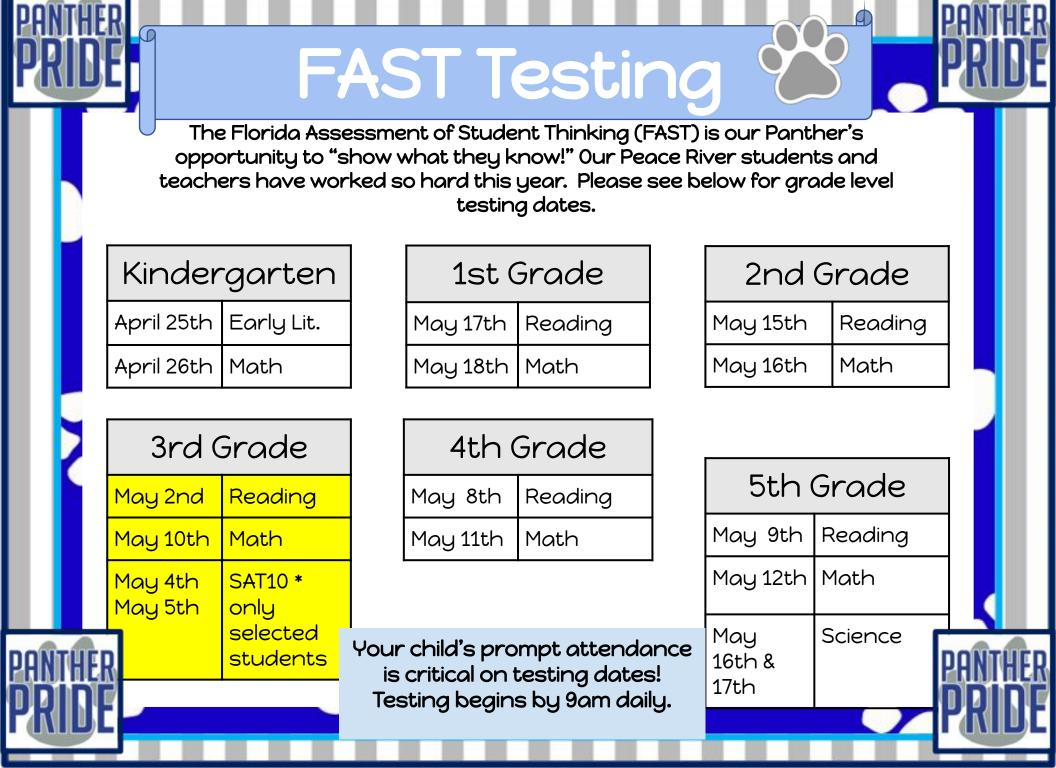
PRID		F;	45	ST T	estin				PANTHE	
	oppo	ortunity to "sl	how	what they k so hard this	nt Thinking (FA now!" Our Peac year. Please se g dates.	e Riv	ver studen	ts and		
	Kindergarten			1st Grade				2nd Grade		
	April 25th	Early Lit.		May 17th	Reading		May 15th	Reading		
	April 26th	Math		May 18th	Math		May 16th	Math		
2	3rd (	Grade		4th (	Grade		5th	Grade		
	May 2nd	Reading		May 8th	Reading					
	May 10th	Math		May 11th	Math		May 9th	Reading	-	
	May 4th						May 12th	Math		
May 5th		selected students		Your child's prompt attendance is critical on testing dates! Testing begins by 9am daily.			May 16th & 17th	Science	PANTH	
PRID	RIDE						17011	PRID		





- First be sure that you have studied properly and followed all your teacher's instructions on your test preparation. It sounds like a no-brainer, but if you are sure of the information, you'll have less reason to be worried.
- Get enough sleep the night before the test. Your memory recall will be much better if you've had enough rest. In a scientific study, it was found that people who get enough sleep before doing a math test did better than those who stayed up all night studying.
- Listen closely to any instructions. As the teacher hands out the test, be sure you know what's expected of you.
- Focus on addressing each question individually. As you take the test, if you don't know the answer, do the best that you can and make the best selection.
- **Relax.** If you are too nervous you will blank out. During a test, if you blank out on something and start to get tense, it suddenly becomes much more difficult to remember.
- Finished already? It is usually a good idea to spend any extra time checking over your work. You can also add details that you may have thought that you had no time for. On the other hand, if you have 5 to 10 minutes before the end of the test and you are still writing, quickly and calming finish whatever you are working on without panicking.

- **Talk about the test at home.** Encourage your child to do his or her best but not to stress about them.
- **Give words of encouragement**. Remind your child that he or she has been preparing for this all year. They are ready!
- Have your child get a good night's rest. Rest is important in having people feel their best.
- Eat a good breakfast. Students who are full can focus easier and longer than students who are hungry.
- Get your child to school on time. Students, who feel rushed to get to school, start their day with anxiety and anxiety leads to frustration and poorer test performance.
- Make sure that students have everything they need and please follow all instructions. Students should only be allowed to bring what they are asked to.

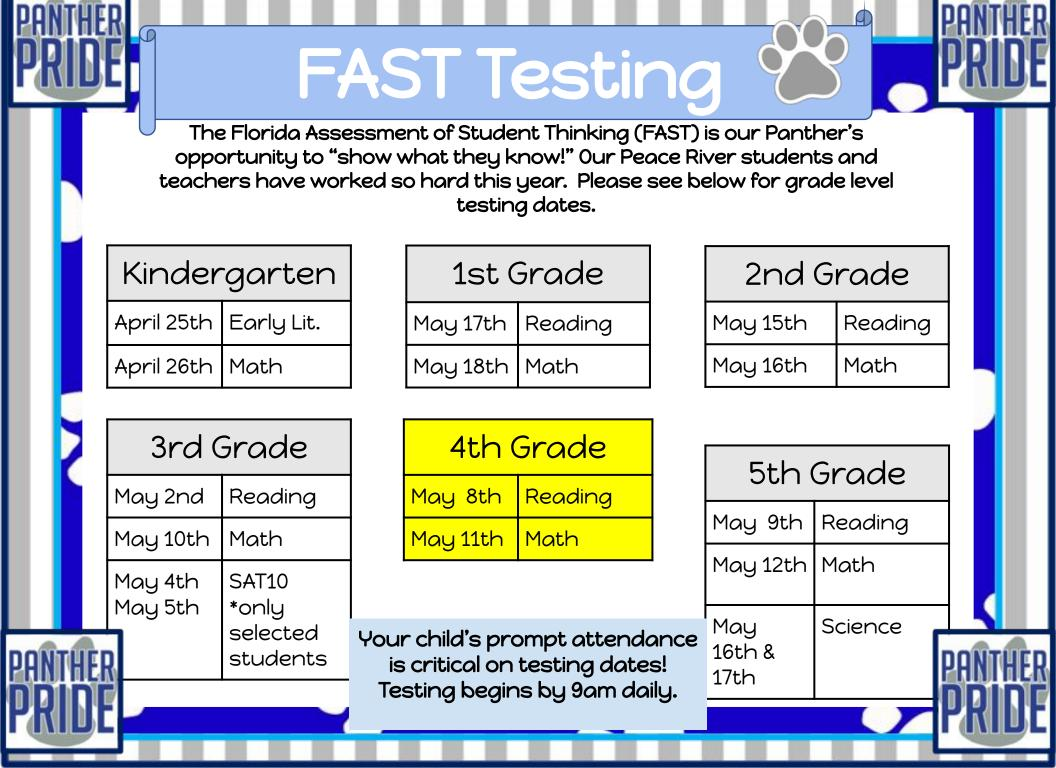






- First be sure that you have studied properly and followed all your teacher's instructions on your test preparation. It sounds like a no-brainer, but if you are sure of the information, you'll have less reason to be worried.
- Get enough sleep the night before the test. Your memory recall will be much better if you've had enough rest. In a scientific study, it was found that people who get enough sleep before doing a math test did better than those who stayed up all night studying.
- Listen closely to any instructions. As the teacher hands out the test, be sure you know what's expected of you.
- Focus on addressing each question individually. As you take the test, if you don't know the answer, do the best that you can and make the best selection.
- **Relax.** If you are too nervous you will blank out. During a test, if you blank out on something and start to get tense, it suddenly becomes much more difficult to remember.
- Finished already? It is usually a good idea to spend any extra time checking over your work. You can also add details that you may have thought that you had no time for. On the other hand, if you have 5 to 10 minutes before the end of the test and you are still writing, quickly and calming finish whatever you are working on without panicking.

- **Talk about the test at home.** Encourage your child to do his or her best but not to stress about them.
- **Give words of encouragement**. Remind your child that he or she has been preparing for this all year. They are ready!
- Have your child get a good night's rest. Rest is important in having people feel their best.
- Eat a good breakfast. Students who are full can focus easier and longer than students who are hungry.
- Get your child to school on time. Students, who feel rushed to get to school, start their day with anxiety and anxiety leads to frustration and poorer test performance.
- Make sure that students have everything they need and please follow all instructions. Students should only be allowed to bring what they are asked to.







- First be sure that you have studied properly and followed all your teacher's instructions on your test preparation. It sounds like a no-brainer, but if you are sure of the information, you'll have less reason to be worried.
- Get enough sleep the night before the test. Your memory recall will be much better if you've had enough rest. In a scientific study, it was found that people who get enough sleep before doing a math test did better than those who stayed up all night studying.
- Listen closely to any instructions. As the teacher hands out the test, be sure you know what's expected of you.
- Focus on addressing each question individually. As you take the test, if you don't know the answer, do the best that you can and make the best selection.
- **Relax.** If you are too nervous you will blank out. During a test, if you blank out on something and start to get tense, it suddenly becomes much more difficult to remember.
- Finished already? It is usually a good idea to spend any extra time checking over your work. You can also add details that you may have thought that you had no time for. On the other hand, if you have 5 to 10 minutes before the end of the test and you are still writing, quickly and calming finish whatever you are working on without panicking.

- **Talk about the test at home.** Encourage your child to do his or her best but not to stress about them.
- **Give words of encouragement**. Remind your child that he or she has been preparing for this all year. They are ready!
- Have your child get a good night's rest. Rest is important in having people feel their best.
- Eat a good breakfast. Students who are full can focus easier and longer than students who are hungry.
- Get your child to school on time. Students, who feel rushed to get to school, start their day with anxiety and anxiety leads to frustration and poorer test performance.
- Make sure that students have everything they need and please follow all instructions. Students should only be allowed to bring what they are asked to.

PANTHE PRID		F;	<b>4</b> S		estir	nç			PANTHE PRID	R
	opp	e Florida Asse ortunity to "sl ers have worl	how wha	at they k ard this y	now!" Our Peo	ace Riv	ver studen	ts and		
	Kinder	rgarten		1st Grade			2nd			
	April 25th	Early Lit.	Ma	ay 17th	Reading		May 15th	Reading		
	April 26th	Math	Ma	ay 18th	Math		May 16th	Math		
	3rd (	4th Grade				5th Grade				
	May 2nd	Reading	Ma	ay 8th	Reading				-	
	May 10th	Math	Ma	ay 11th	Math		May 9th		-	
	May 4th May 5th	SAT10 *only					May 12th			
PANTHE	PANTHER selected students		Your child's prompt attendance is critical on				May 16th & 17th	Science	PANTHE	R
PRIDE		testin	testing dates! Testing begins by 9am daily.				PRID	Ē		





- First be sure that you have studied properly and followed all your teacher's instructions on your test preparation. It sounds like a no-brainer, but if you are sure of the information, you'll have less reason to be worried.
- Get enough sleep the night before the test. Your memory recall will be much better if you've had enough rest. In a scientific study, it was found that people who get enough sleep before doing a math test did better than those who stayed up all night studying.
- Listen closely to any instructions. As the teacher hands out the test, be sure you know what's expected of you.
- Focus on addressing each question individually. As you take the test, if you don't know the answer, do the best that you can and make the best selection.
- **Relax.** If you are too nervous you will blank out. During a test, if you blank out on something and start to get tense, it suddenly becomes much more difficult to remember.
- Finished already? It is usually a good idea to spend any extra time checking over your work. You can also add details that you may have thought that you had no time for. On the other hand, if you have 5 to 10 minutes before the end of the test and you are still writing, quickly and calming finish whatever you are working on without panicking.

- **Talk about the test at home.** Encourage your child to do his or her best but not to stress about them.
- **Give words of encouragement**. Remind your child that he or she has been preparing for this all year. They are ready!
- Have your child get a good night's rest. Rest is important in having people feel their best.
- Eat a good breakfast. Students who are full can focus easier and longer than students who are hungry.
- Get your child to school on time. Students, who feel rushed to get to school, start their day with anxiety and anxiety leads to frustration and poorer test performance.
- Make sure that students have everything they need and please follow all instructions. Students should only be allowed to bring what they are asked to.